METAL-CHELATE GAS-CHROMATOGRAPHY FOR TRACE ELEMENT ANALYSIS

Rolf Neeb

Institut für Anorganische Chemie und Analytische Chemie der Johannes Gutenberg-Universität Mainz, Postfach 3980, D-6500 Mainz, Bundesrepublik Deutschland

<u>Abstract</u> - 1,1-dithiolato-chelates, especially dithiocarbamates, have proved very useful in gas chromatographic analysis of inorganic elements. Fluorination of diethyldithiocarbamates markedly improves volatility and gaschromatographic behaviour. With this reagent up to ten elements can be separated by gaschromatography. All compounds can easily be extracted from aqueous solutions by organic solvents, thus allowing to take full advantage of the facilities which extraction procedures offer. By proper choice of gaschromatographic conditions, determination of elements in solutions in the ppm and higher ppb-range **is** possible.

Gas-chromatographic trace element analysis in aqueous solutions can be carried out via quantitative reaction of these ions to form volatile and thermally stable compounds. The derivatization technique mostly used is the transfer of metal-ions into their chelate form with the formation of the chelates being rapid and quantitative even in trace concentrations. A further prerequisite for the adaptation of these techniques to problems of applied trace element analysis is, that the product compounds can easily be isolated. The preferentially used technique is liquid/liquid extraction, resulting in a transfer of the formed chelate compounds from the aqueous solutions into an organic phase thus combining separation of the trace compounds with their enrichment in the organic phase. A large reaction range of the ligand is necessary for multi-or oligoelement analysis in a single step. Early investigations in chelate gas-chromatography were concerned with the application of 1,3-diketones and their derivatives (1). However, because of the slow and non-quantitative nature of the reactions of these chelating agents in aqueous systems, their application in oligoelement trace analysis is still comparatively small. Further developments in chelate gas-chromatography are referred in (2). Most promising results have been obtained by application of 1,1-dithiolato-chelates, yielding volatile, thermally stable and extractable metal chelates with a large number of elements in aqueous solutions, thus allowing oligo-elementanalysis by gas-chromatography. Table 1 contains a survey of chelate systems known to date suitable for trace element analysis by gas-chromatography after separation by liquid liquid extraction.

Ligand	Elements	References
4,4'(ethane-1,2 diyldiimino)- bis-(pent-3-en-one)	Zn, Cu, Ni	3
Bis(acetylpivalylmethane)- ethylenediimine	Cu, Ni	4
Hexafluoroacetone + di-n- butylsulphoxide	Zn	5
Dialkyldithiophosphate	Ni, Zn, Pd, Pt	6,7
Diethyldithiophosphinate	Cd, Pb, Zn	8,9

TABLE 1. Survey of ligands for extractive chelate gas-chromatography of elements

Dialkyldithiophosphinate	Zn, Ni, Co, Pb, Cu 10
Diethyldithiocarbamate	Ni, Cu, Zn, Cd, Co, 11, 18, 19, Pb, Pd, As, Rh, Se, Pt 20, 21, 22, 23
Dialkydithiocarbamate	Ni, Cu, Pb, Cd, Zn 16 - 22
Ditrifluorethyldithio- carbamate	Zn, Cd, Cu, Ni, Co, 11 - 15 Hg, Pb, Bí, Fe, Pt, Pd, Rh, Sb, Tl, In, Cr, Se

Some results of our investigations on substituted dithiocarbamates and dithiophosphinates will be discussed further. In the case of dithiocarbamates an especially striking feature of these compounds is that fluorination leads to high increase in volatility with unchanged thermal stability as Fig. 1 shows for the Ni-diethyldithiocarbamate and the Ni-bis(trifluorethyl-dithiocarbamate. A rise in vapor pressure of the order of more than two decades occurs, the same holds for the other metal-chelates of this ligand (24).

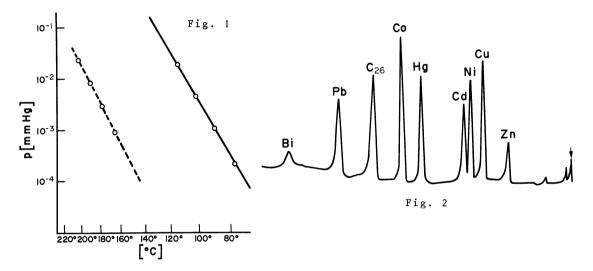


Fig. 1. Vapor pressure of fluorinated (-----) and unfluorinated (-----) Ni-bis(diethyldithiocarbamate). C.f. (24).

Fig. 2. Gaschromatogram of a mixture of trifluorethyldithiocarbamates. Automatic sampler with quartz column and quartz capillaries (see text). Amount of chelate: 0.1 μ g/2.3 μ l CHCl₃. GC-conditions: OV 25, 3 % on chromosorbW-HP, 900 x 2 mm, 120-210°, 2°/min, FID-N₂.

Higher fluorination, as for instance in the pentafluorpropyl-compound, yields a still higher volatility whereas the heptafluorobutylligand forms chelates with properties similar to those of the trifluorethylligand (25). Low yield in the preparation of these chelate-forming reagents has prevented them from being used widely in trace element gas-chromatography. For the time being the trifluorethyldithiocarbamate seems to be one of the most powerful reagents in the determination of trace elements by chelate gas chromatography.

The ligand can be synthesised in three ways:

 reaction of secondary amines in presence of sodamide with carbondisulfide. Usual reaction for the preparation of substituted dithiocarbamates, low yield with bis(trifluorethyl)amine

 $(CF_3CH_2)_2NH + CS_2 + NaNH_2 - (CF_3CH_2)_2NCS_2 Na + NH_3$ yield: 10 - 15 % 2. reaction of bis(trifluorethyl)amine, n-butyllithium and carbondisulfide

2. reaction of bis(trifluorethyl)amine, n-butyllithium and carbondisulfide leading to lithiumdi(trifluoroethyl)dithiocarbamate salt (26):

Bu<u>Li</u> (CF₃CH₂)₂NLi (CF₃CH₂)₂NH -BuH yield: 65 % 3. reaction according to the following scheme (27): 2,2,2-trifluoroacetamide (LiAlH₄/ether) 2,2,2-trifluoroethylamine Ether/HCl gas 2,2,2-trifluoroethylaminehydrochloride (2,2,2-trifluoroacetamide) N-2,2,2-trifluoroethyltrifluoroacetamide (LiAlH₄/ether) imino-bis-2,2,2-trifluoroethane (Sodamide, CS₂) bis(di-2,2,2-trifluoroethyldithiocarbamato) sodium

In spite of low yields, the procedure is interesting due to the inexpensive and easily available starting material, trifluoracetamide.

Compared with the unfluorinated diethyldithiocarbamate, the stability constant of the sodium salt, dependent on pH, is shifted at lower pH by two orders of magnitude, thus allowing to perform reactions in more acid solutions (28). For the same reason the distribution of the free acid between organic phase and aqueous solution is also shifted toward lower pH; reaction width and extraction behaviour of the trifluorethydithiocarbamates are similar to those of the diethyldithiocarbamates. According to present knowledge the following ions give extractable species for gaschromatographic determinations: Cr, Zn, Cd, Pb, Sb, Bi, Ni, Co, In, Tl, Fe, Hg, Pd, Pt, Rh, Se.

The gaschromatographic separation of up to ten elements is possible even with packed columns (see Fig. 2). To obtain the gas-chromatogram of Fig. 2 an automatic sampler, type 952 Carlo Erba, was used in the following way (29):

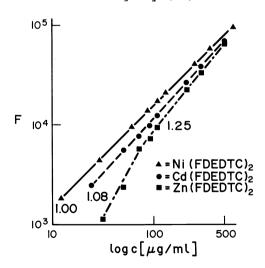


Fig. 3. Calibration curves of Ni-, Cd- and Zn-bis(trifluorethyldithiocarbamates (c.f. (36)). GC-conditions: OV 210, 10 % on chromosorb WHP, 900 x 2 mm, 135 - 185°, 2°/min, FID-N₂. Injection volume: 1 μ l CHCl₃. The sample solution, 2.3 μ l, is drawn up by glass or quartz capillaries of 6 mm length and 0.7 mm bore. After evaporation of the solvent in a protecting Al-block adjacent to the injection port, the capillaries are directly inserted into the injector. This way of dosaging offers several advantages, f.i. use of larger sample volumes by repetition of filling, elimination of solvent peak and free choice of solvent in connection with an ECD (halogenated solvents can be used).

As is common in gas-chromatography with compounds containing heteroatoms, selectivity and sensitivity can be increased by use of special detectors. In the case of diethyldithiocarbamates the use of N-sensitive TID has considerably increased the sensitivity of determination with better separation or even supression of the solvent peak (16). With an ECD and the trifluorethyldithiocarbamates, a mixture of the Ni and Co chelates can be determined on a packed column in the pg-region (12).

A general problem in chelate-gas-chromatography is the occurrence of decomposition phenomena on columns and interactions with column fillings and material (30-35), which are also observable with other polar substances. This leads to non-linear calibration curves with low sample amounts. These effects depend on the nature of the compound and the nature of the column. So f.i. in a series of determinations of the Ni-, Cd- and Zn-bis-(trifluorethyl)dithiocarbamates, see Figure 3, only the Zn-compound gives a clearly non linear calibration curve in a bilogarithmic plotting with slopes other than one. As we could observe, the nature of the support is of extreme importance. In the determination of fluorinated Ni-chelates, which, as we have seen, offer much less difficulties compared to the Zncompound, from a number of supports like Chromosorb 750, Chromosorb W-NAW, Chromosorb W-AW-DMCS, Chromosorb W-HP and Gas Chrom Q, only the latter one gave linear calibration curves between 5 and 1000 ng of chelate injected, independent on the nature of the stationary phase (here OV 25, OV 101, OV 210, GE SE 52) (38). Sometimes silanization, effective by deactivation of active sites on the column, leads to a better linearity with "bad" or even unsuitable columns but is in most cases without any significant effect.

By the use of radioactively marked metal-chelates, interesting results have been obtained as to where decomposition occurs in the column (31). With a radioactive 65_{Zn} -trifluorethyldithiocarbamate-chelate, we found (37), that most losses occur at the beginning and at the end of the column. At that time we used columns with small plugs of glass wool as generally used in gas-chromatography to prevent whirling up and losses of the support material. Just at this place in the column, where the plugs were located, a sharp rise in activity was observed. This is also the case with other plug materials f.i. teflon and quartz wool. In fact when substituting wool plugs by a small and thin metal gauze, a considerable improvement in gaschromatographic behaviour is observed with simultaneous improvements in the linearity of the calibration curves (37). Additional improvement may be obtained by the use of quartz-columns instead of glass columns. One can state that the gas chromatography of small amounts of metal-chelates is, in principle, possible by the proper choice of column composition and column construction. Sometimes additional silanization improves the results. The column effects observed with volatile chelates are in no correlation with thermal stability data. In contrast they seem to be connected with thermodynamical stability as f.i. Zinc is the most critical element and Zn-chelates are known (in the 1st row of transition elements) to give the most labile chelates according to the Irving-Williams rule. For the use of metal-chelate-gas chromatography in practical trace element analysis, extraction is a necessary prechromatographic step. For the practical work special separating funnels connected with small vessels to collect the organic phase are used (13). So the metals may be extracted from a relatively large volume, f.i. 100 - 1000 ml. After the extraction step the entire metal is obtained in 1 - 10 ml of the organic phase. It is possible to evaporate the organic phase carefully to smaller volumes or even to dryness and to take up the residue with a definite small volume of an organic solvent, f.i. 50 μ L. This procedure leads to a further increase in sensitivity by the factor of 20, thus yielding a total enrichment factor fo 1000 - 10 000. For quantitative evaluation a constant amount of an inter.standard is added with the final addition of organic phase. Mostly used inter. standards are the higher hydrocarbons. Quantitative data are obtained by evaluating the peak area ratio of chelate/internal standard and plotting it against concentration.

By use of the described procedure, the following simultaneous determinations of cations in aqueous solutions by chelate-GC with packed columns have been performed: 0.01 - 0.1 ppm Zn, Cd and Ni as diisopropyldithiocarbamates (17), 0.02 - 3 ppm Cd in presence of a large amount of Zn as diethyl-dithiophosphinate (9) and as trifluorethyldithiocarbamates: 0.2 - 3 ppm Bi and Pb (13), 5 - 1000 ppb Ni and Co (38), and down to 0.005 ppm Cr(III) and Cr(VI) (14).

Investigations have been made with capillary columns to improve sensitivity and separation of peaks (12,21,39,40). As mentioned above, decomposition processes are also limiting factors in chelate-GC with capillary columns, especially with thermodynamically unstable compounds like Zn-chelates. Our investigations with WCOT and SCOT columns and with various stationary phases have shown the superiority of WCOT-columns in chelate GC. Among the tested phases, GE SE 54, OV 17, and OV 101 gave comparable results. As in capillary chelate GC sensitivity is enhanced, the determination of extracted species is possible at lower levels with a good accuracy of retention values and peak area ratios (41). Figure 4 shows, for example, the determination of metals in aqueous solutions with sodiumditrifluorethyldithiocarbamate: After addition of 50 mg of pure sodiumchloride to 1000 ml untreated water, f.i. drinking water, a preextraction with 5 ml pure dichlormethane has been performed to remove organic extractable impurities. Then, after addition of 10 mg of the reagent, a further extraction is made with 10 ml dichlormethane containing 10 μ g C₁₈/ml as inter.standard. After evaporation of the organic layer down to about 1 ml, 2 μ l of the organic phase were injected using splitless injection. The method has proved useful for the determination of heavy metal contaminants in water (41), allowing f.i. the determination of Ni below 1 ppb.

Capillary gas chromatography of metal chelates seems to be a promising technique of growing importance in the near future. Taking advantage of the sophisticated developments like on-column injection and fused silica columns, remarkable improvements can be obtained even with elements yielding only bad chelates. So, for instance, in preliminary tests using a 30 m SE-52 fused silica column with on-column injection, temperature programme and an FID, gas chromatograms of Zn-trifluorethyldithiocarbamate (----) could be obtained at levels of 5 ng chelate per 1.5 μ l CCl₄, which is equivalent to 0.6 ng of Zn.

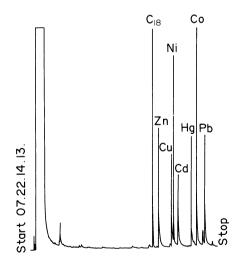


Fig. 4. Capillary gas-chromatogram of trifluorethyldithiocarbamates after extraction from aqueous solutions (see text). Metal contents of aqueous solution: Zn, Cu, Ni, Co-5 ppb, Cd-10 ppb, Hg, Pb-20 ppb. GC-conditions: 20 m SE 54, 70 - 240°, 8°/min, 2 µl splitless injection, FID-He. C.f. (41). <u>Acknowledgement</u> - This work was supported by grants of the Deutsche Forschungsgemeinschaft und Verband der Chemischen Industrie (BRD).

REFERENCES

1.	R.W. Moshier and R.E. Sievers, Gas Chromatography of Metal Chelates,
	Pergamon Press, Oxford (1965).
2.	P.C. Uden and D. Henderson, The Analyst 102, 889-915 (1977).
3.	E. Patsalides, B.J. Stevenson and S. Dilli, J. Chromat. <u>173</u> , 321-331
	(1979).
4.	R. Belcher, A. Khalique and W.I. Stephen, Anal. Chim. Acta 100, 503-514
	(1978).
5.	J.W. O'Laughlin and Th.P. O'Brien, Talanta 22, 587-591 (1975).
6.	T.J. Cardwell, P.J. Marriot and P.S. McDonough, J. Chromat. 193, 63-60
	(1980).
7.	T.J. Cardwell and P.S. McDonough, Inorg. Nucl. Chem. Letters 10,
	283-286 (1974).
8.	A. Kleinmann and R. Neeb, Z. Anal. Chem. 285, 107-109 (1977).
9.	B. Flegler, V. Gemmer-Colos and R. Neeb, Talanta 26, 761-764 (1979).
10.	W. Pagel, Diplomarbeit FB Chemie 1981, Univ. Mainz.
11.	A. Tavlaridis and R. Neeb, Z. Anal. Chem. 282, 17-19 (1976).
12.	A. Tavlaridis and R. Neeb, Fresenius Z. Anal. Chem. 292, 199-202 (1978).
13.	H. Schneider and R. Neeb, Fresenius Z. Anal. Chem. 293, 11-15 (1978).
14.	A.P. Joshi and R. Neeb, Fresenius Z. Anal. Chem. 303, 389-393 (1980).
15.	A. Weilbächer, Diplomarbeit FB Chemie 1979, Univ. Mainz.
16.	A. Tavlaridis and R. Neeb, Fresenius Z. Anal. Chem. 293, 211-219 (1978).
17.	V. Gemmer-Colos and R. Neeb, Fresenius Z. Anal. Chem. 293, 290-294 (1978).
18.	M.L. Riekkola, Finn. Chem. Letters 1980, 83-86 (1980).
19.	A. Radecki, J. Halkiewicz and J. Grzybowski, J. Chromat. 151, 259-262
	(1978).
20.	M.L. Riekkola, O. Mäkitie and M. Sundberg, Kemia-Kemi 10, 525-529 (1979).
	J. Masaryk, J. Krupcik, J. Garaj and M. Kosik, J. Chromat. 115, 256-258
	(1975).
22.	J. Kupcik, P.A. Leclercq, J. Garaj and J. Masaryk, J. Chromat. 171,
	285-304 (1979).
23.	T.J. Cardwell, D.J. Desarro and P.C. Uden, <u>Anal. Chim. Acta</u> <u>85</u> , 415-419
	(1976).
24.	A. Tavlaridis and R. Neeb, Fresenius Z. Anal. Chem. 292, 135-140 (1978).
25.	J. Magner, H. Meierer and R. Neeb, unpublished results.
26.	L. Sucre and W. Jennings, Analytical Letters 13, 497-501 (1980).
27.	K.J. Cavell, R.J. Mages and J.O. Hill, J. Inorg. Nuclear Chem. 41,
	1281–1284 (1979).
28.	H. Schneider and R. Neeb, Fresenius Z. Anal. Chem. 292, 203-206 (1978).
	A. Tavlaridis and R. Neeb, unpublished results.
30.	P.C. Uden and C.R. Jenkins, Talanta 16, 893-901 (1969).
31.	D.N. Sokolov, A.V. Davydov, S.Yu. Prokofyev, S.S. Travnikov, E.V. Fedoseev
	and B.F. Myasoedov, <u>J. Chromat. 155</u> , 241-247 (1978).
32.	S. Dilli and E. Patsalides, J. Chromat. 176, 305-318 (1979).
33.	C.A. Burgett and J.S. Fritz, J. Chromat. 77, 265-276 (1973).
34.	S. Dilli and E. Patsalides, J. Chromat. <u>130</u> , 251-259 (1977).
35.	R. Fontaine, C. Pommier, C. Eon and G. Guichon, J. Chromat. 104, 1-8
	(1976).
	H. Meierer, Diplomarbeit FB Chemie 1979, Univ. Mainz.
	H. Meierer and R. Neeb, unpublished results.
	A. Meyer, Diplomarbeit FB Chemie 1980, Univ. Mainz.
	L. Sucre and W. Jennings, J. of HRC & CC 3, 452-459 (1980).
	M.L. Riekkola and O. Mäkitie, Finn. Chem. Letters 1980, 56-59 (1980).

41. G. Hartmetz and R. Neeb, unpublished results.